Today's Agenda: 9/8/14

- 1. Students will complete warm-up.
- 2. TO: Describe popular body positions used for examinations and movement terms.
- 3. Students will begin to make a Puppet Pal using all of the 3 positions and 3 movement terms for a class assignment grade. Plays will be presented on Wednesday.
- 4. Homework read Chapter 4, pages 59 80 in your textbook.

Supine

 Lying on back for anterior exam: breast, x-ray



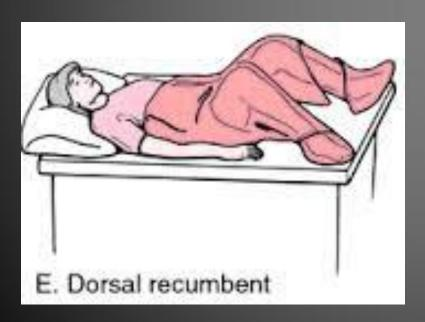
Prone

 Lying on stomach for posterior exam



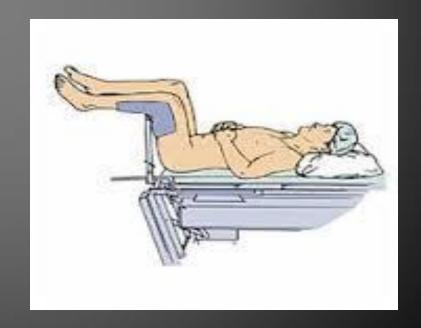
Dorsal Recumbent

 Lying on back, knees bent, ft flat: abdomen, vaginal, or rectal



Lithotomy

 Lying on back, knees bent, feet in stirrups: pelvic, rectal, childbirth



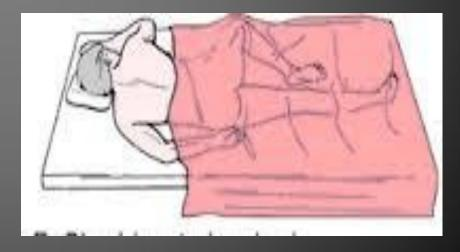
Knee Chest

 Head, chest, knees, flat against table: artificial insemination



Sim's

 Lies on L side, L arm bent back, L knee bent, R knee on table: suppositories, enemas

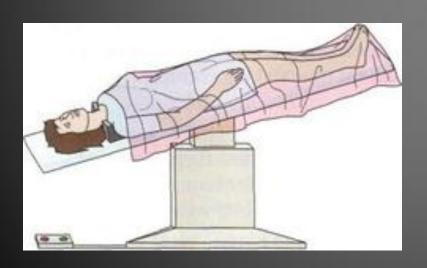


Trendelenburg

 Supine, head lower than trunk, knees straight: treat shock, radiology

Modified Trendelenburg

 Supine, head lower than trunk, knees bent, feet are below the level of knees: treat shock, radiology





Sitting

 Sits on exam table, knees bent: auscultation (listening to) of heart/lungs, Bld pressure, EENT



Movement Terms

 Describe opposite actions or movements of body parts.

Flexion / Extension

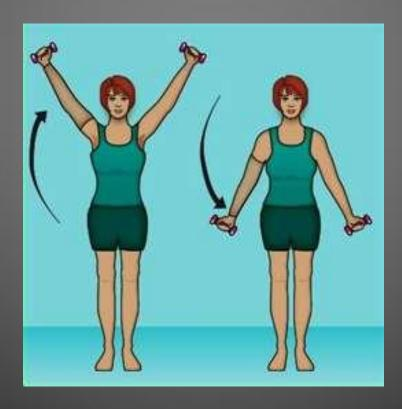
 Bending a joint or decreasing the angle between two bones Straightening a joint or increasing the angle between two bones





Abduction / Adduction

- Moving a body part away from the midline of the body
- Moving a body part towards the midline of the body



Inversion / Eversion

Turning the sole of the foot inward



 Turning the sole of the foot outward























